

ERZ-LNA-0865-2265-30-3



#### ERZ-LNA-0865-2265-30-3

The ERZ-LNA-0865-2265-30-3 is a Low Noise Amplifier providing a gain of 35 dB with a noise figure of 3 dB. The compact size and modularity makes it ideal for a wide range of applications.

### Main Features:

- Frequency Range: 8.65 to 22.65 GHz.
- Typical values: Gain 35 dB, NF 3 dB
- RF connectors (I/O): 2.92mm Female
- Solder filtered pins for DC connection
- Several mounting options
- Gold platted compact aluminum housing
- Hi-reliability and dedicated screening/ environmental tests available under request

## Typical applications:

- Industrial / Laboratory
- Satcom / Telecom
- Space / Aerospace / Military

## **Typical Performance**

Parameter	Value			Units
	Min	Тур	Max	
Frequency	8.65	-	22.65	GHz
Output Power (P1dB)	17	19	21	dBm
Gain	33	35	38.5	dB
Noise Figure	2.5	3	4.0	dB
VSWR input	1.2:1	2.0:1	2.5:1	-
VSWR output	1.2:1	2.0:1	2.5:1	-
DC Voltage	9	12	15	V
Power Consumption	-	1.7		W
Connectors	2.92mm Female IN/OUT			-

Specifications at a case temperature of 25°C, at 12 VDC



ERZ-LNA-0865-2265-30-3

## Output power at 1 dB compression

Figure 1 shows output power (P1dB) measurement as a function of frequency at room temperature (25°C).

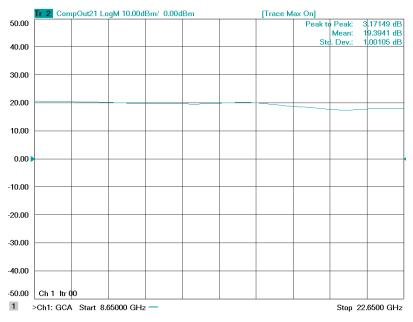


Figure 1: ERZ-LNA-0865-2265-30-3 P1dB

## **Small Signal Gain**

Figure 2 shows the small signal gain measurement as a function of frequency at room temperature (25°C).

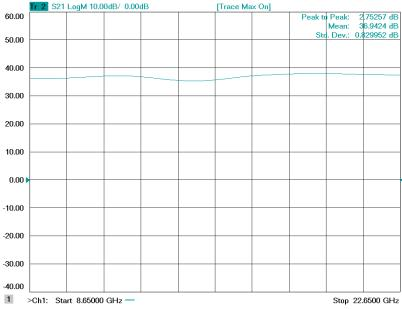


Figure 2: ERZ-LNA-0865-2265-30-3 Small Signal Gain



ERZ-LNA-0865-2265-30-3

### **Noise Figure**

Figure 3 shows noise figure measurement as a function of frequency at room temperature (25°C).

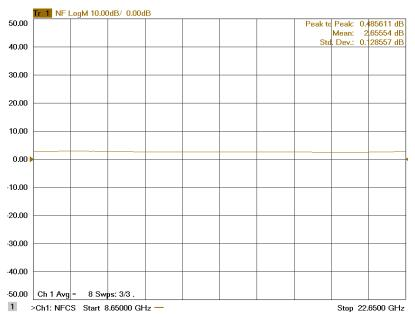


Figure 3: ERZ-LNA-0865-2265-30-3 Noise Figure



ERZ-LNA-0865-2265-30-3

## Input and Output Matching

Figure 4 and Figure 5 show input (S11) and output (S22) VSWR as a function of frequency at room temperature (25°C).

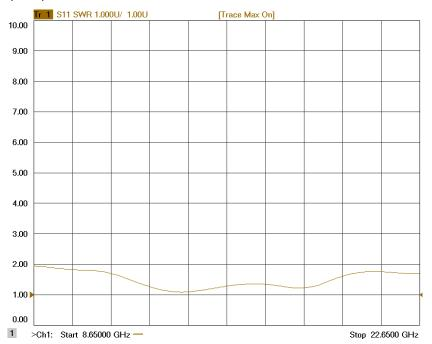


Figure 4: ERZ-LNA-0865-2265-30-3 Input Matching

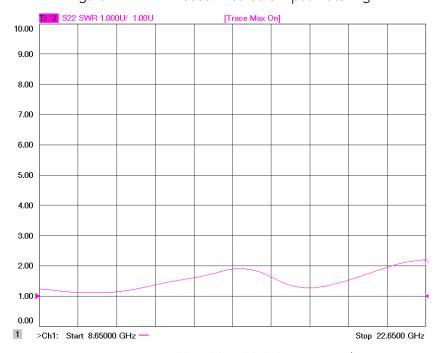


Figure 5: ERZ-LNA-0865-2265-30-3 Output Matching



ERZ-LNA-0865-2265-30-3

### **Absolute Maximum Ratings**

Condition	Value	
DC Voltage	+15 VDC	
Maximum Input Power (CW)	-5 dBm	
Operation temperature (at case)	-35 to 70°C	
Storage temperature	-55 to 125°C	

- Stress above these ratings may cause permanent damage to the device.
- It is final user responsibility to maintain the amplifier within the specified ranges.

#### Measurements Conditions

All measurements provided in this report were performed at the following conditions:

Condition	Value	
Temperature (DUT ON)	-35°C, 25°C, 70°C ± 1°C	
Humidity	44% ± 10%	
DUT Warm up time	30 min	
DUT minimum operation time	24 hours	
Test equipment warm up time	2 hours	
Additional temperature cycles in climatic chamber (DUT OFF)	-40°C to 85°C	

## **Environmental Specifications (By Design)**

Operating Temperature: -45 to +85 °C (MIL-STD-810F, method 520.2)
Storage Temperature: -55 to 125 °C (MIL-STD-810F, method 520.2)
Vibration: 8g rms (MIL-STD-810F, method 514.5)
Shock: 20g,11ms,saw-tooth (MIL-STD-810F, method 516.5)
Acceleration: 15g (MIL-STD-810F, method 513.5)

### **RoHS & REACH Compliance**

This part is compliant with EU 2011/65/UE RoHS (Restrictions on the Use of Certain Hazardous Substances in Electrical and Electronic Equipment) and REACH (Registration, Evaluation, Authorization and restriction of Chemical substances) directives.

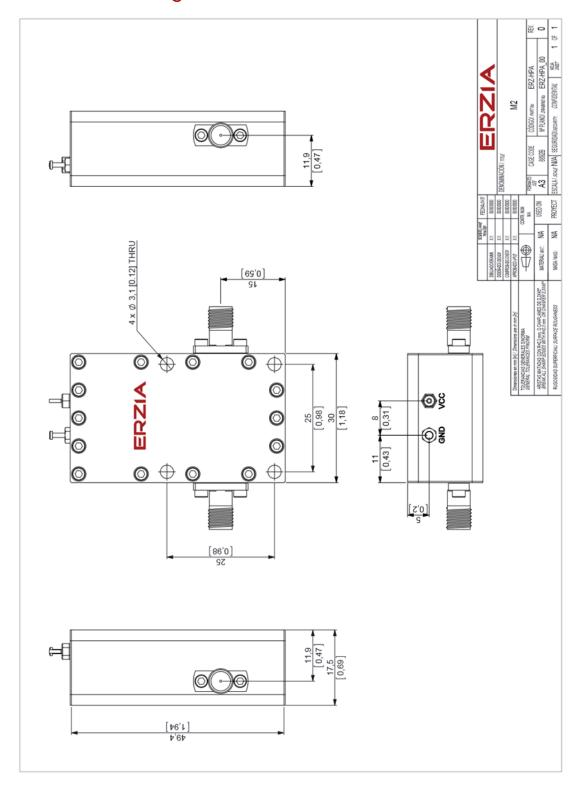






ERZ-LNA-0865-2265-30-3

## Mechanics and Housing





ERZ-LNA-0865-2265-30-3

### **Documentation and Test Reports**

All modules are at least delivered with: Electrical Test Report, Certificate of Conformance, Certificate of Acceptance and Origin. Optionally, units can be environmentally tested (temperature, vibration...).

### Option (HS): Heat Sink

A heat sink (HS) can be provided to allow the operation of Power Amplifiers. Please note that most power amplifiers need heat sink or appropriate heat dissipation strategy.

### Space / Military Usage

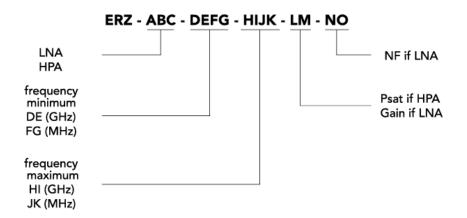
Most of ERZIA's products are based on rad-hard technologies and can be manufactured and integrated according to MIL / ECSS or specific hi-rel standard-screening for space, aeronautics, military or specific hi-reliability usage.

#### **Customization and Extended Performances**

ERZIA can fully design or adapt one of the existing RF amplifiers designs according to your specifications. Please contact us for additional information.

#### Model Number Codification

#### MODEL NUMBER





20170302\_rev2.0

Copyright © 2016 ERZIA Technologies. All rights reserved. This information is commercial and indicative, subject to change without notice